Натисніть тут, щоб

купити книгу на сайті або замовляйте за телефоном:

(0352) 51-97-97, (067) 350-18-70, (066) 727-17-62

CONTENTS

Words	Grammar	Phonics	Skills
UNIT 1 Hello, Friends! pp. 6-13			
Greetings Names Numbers 1-12 Everyday objects Colours	I am Ben. He/She/It is Is it? Yes, it is. No, it isn't. What's this? It's a What colour is it? It's red.	ABC words and sentences	Reading: a conversation Listening: identifying the objects Speaking: greeting and introducing; naming the things; asking and answering about name and things Writing: letters of the ABC, words; writing about myself (workbook)
UNIT 2 Our New Classmates pp. 14-21			
Names Countries Orders School things In the classroom	This is What's your name? Where are you from? I am from He/She is from How old are you? How old is he/she? What can you see? I can see a	ABC words and sentences	Reading: a story Listening: identifying true and false statements Speaking: asking and answering about name, age, country and things in the classroom Writing: letters of the ABC, words; full and short forms of be (WB)
UNIT 3 Toys pp. 22-29			
Toys Adjectives Prepositions Numbers 1-20	I have got Where is? It's on/in/under How many have you got? We have got Have you got? This is/This is not That is/That is not	a: mat i: pin o: dog e: pen u: nut y: puppy	Reading: a picture story Listening: identifying the correct picture Speaking: counting and describing a toy Writing: full and short forms of have (WB)
UNIT 4 Family pp. 30-37			
Family members Everyday objects Commands Action words	This is Ben. This is his mum. He/She has got We like to play. Who is he? Who is this/that?	a: plate o: hose th: the e: he i: bike ch: chick alk: walk	Reading: a letter Listening: identifying the correct picture Speaking: telling about the family, speaking about the possession of things Writing: full and short forms of have with he, she, it (WB)

























Seasons Weather words **Nature Action words** Agreeing Christmas

UNIT 5 Seasons and Weather pp. 38-49 It's warm. It's fun to Let's What do you want? I want a

u: mule ck: clock sh: ship ow: clown y: fly ow: snow

Reading: information Listening: identifying the place of the objects Speaking: describing seasons and weather; speaking about hobbies in different seasons Writing: singular and plural nouns (WB)

Greetings Action words Daily routine

words

Food Fruit Commands Telling the time

UNIT 6 My Morning What's the time? It's ... o'clock. What do you do at ... o'clock? I pack my schoolbag at 8 o'clock.

Whose ... is it? I haven't got a

pp. 50-57

oo: book oa: boat th: three oo: boot ou: mouse o: monkey Reading: a menu Listening: identifying the objects Speaking: describing the activities at different time of the day Writing: writing a holiday postcard (WB)

My Body pp. 58-65 **UNIT 7**

Appearance Parts of the bodv **Orders Adjectives Body actions**

I can't see Are the lips red? Yes, they are. No, they aren't. His/Her hair is short.

or: doctor er: driver ee: beet ea: seal ov: bov oi: oil

Reading: a cartoon story Listening: identifying the appearance Speaking: describing your friend's appearance; giving commands Writing: questions and answers (WB)

UNIT 8 My Day pp. 66-73

Daily routine Action words Telling the time Food **Drinks Desserts** Fruit Vegetables Menu

Do you go to school? What do you like? Does your friend like...? He helps. He doesn't help. Does he help?

ar: car ir: bird or: corn or, ore: door. store er: perch ur: purse

Reading: a menu Listening: distinguishing details about food Speaking: describing daily routine Writing: sentences in the present simple for opinions (WB)



Price

















Clothes

Exclamations

Adjectives

Commands

Wild and

domestic

Adjectives

Action words

Hobbies

Orders

Agreeing

Fairy Tales

animals

Pets

Clothes pp. 74-81

Animals pp. 82–89

ng: king

igh: light

ear: bear

are: hare

ai: pail

ay: hay

ea: head

air: chair

ph: phone

qu: queen

question

words

UNIT 11 In the Playground pp. 90-97

UNIT 9

It is nice.

ieans?

wearing?

They are nice.

What are you

I'm wearing a Is he/she wearing...?

A monkey can

climb.

700?

That is

to talk.

pp. 98-103

Picture Dictionary pp. 104-111

Those are

Can it fly?

Yes, it can.

No, it can't.

Can you see a monkey at the

Don't walk there!

They like to play,

Present simple

but they don't like

Present continuous

Do you like these

He/She is wearing

UNIT 10



Reading: short messages

based on details

you are wearing

continuous (WB)

Reading: a website story

about animals

a visit to the zoo

no questions) (WB)

Reading: a narration

the playground now Writing: sentences in the present simple (likes and

dislikes) (WB)

Listening: identifying details

Speaking: asking and answering

about pets, animals; describing

answers to present simple yes/

Listening: identifying the objects

with the given descriptions

Speaking: describing what you

like doing at the playground,

what your friends are doing in

Writing: tag responses (short

Listening: identifying people

Speaking: describing clothes

Writing: sentences in present





















































5





Hello, Friends!



Ben







I'm Ben.

What's this?



I'm Meg.

Meg

4

Yes, it is.



Oh! Is it a phone?





I'm Andy.

I'm Candy.



I'm Alex.



I'm Polina.

E 4. Say and write about you.

I'm ...

Hello, Friends!

Lesson 2











2. Listen and sing.



What's this? — It's a phone. What's this? — It's a cup. What's this? — It's a cap. 1, 2, 3 — clap, clap, clap!

3. Listen and repeat. Read.



A

It is an ant.



B

It is a bat.



C

It is a cat.



4. Listen, repeat and point. Write.



ABCDEFGHIJKLMNOPQRSTUVWXYZ



Workbook

Lesson 2

7

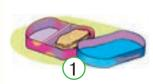


Lesson 3





2. Look and say.




Is it a bag? — No, it isn't. Is it a cup? - No, it isn't. What's this? — It's a lunchbox.





3. Listen and repeat. Read.







I am Fred.

4. Listen, repeat and point. Write.



ABCDEFGHIJKLMNOPQRSTUVWXYZ



ABCDEFGHIJKLMNOPQRSTUVWXYZ



Lesson 5










2. Listen and repeat.







Ben has got 12 crayons.

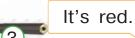


3. Ask and answer. Write the answers. 6



What colour is it?







4. Listen and repeat. Read.







5. Listen, repeat and point. Write.



ABCDEFGHIJKLMNOPQRSTUVWXYZ